EURO PRO-FIT (NON BS) MORTICE LOCK RANGE

The **ERA Euro Pro-Fit** offers total versatility allowing for most Euro Profile locking cylinders.

Available as both Sashlock and Deadlock.

They are ideal for replacing most existing door locks with minimal change to existing fittings. The lock has hardened steel rollers in the bolt to resist hacksawing.

The **Euro Pro-Fit Sashlock** features an easily reversible latch bolt, making the lock suitable for left or right hinged doors.

Rebate Sets for the Euro Pro-Fit Range are available separately.

Oval Cylinder versions are also available.

ORDERING DETAILS

Deadlock

Brass Effect 64mm (2 ¹ / ₂ ")	225-31
Satin 64mm (2 ¹ / ₂ ")	225-51
Brass Effect 76mm (3")	325-31
Satin 76mm (3")	325-51
Sashlock	
Brass Effect 64mm (21/2")	226-31
Satin 64mm (2 ¹ / ₂ ")	226-51
Brass Effect 76mm (3")	326-31

The above products are also available Clam-Packed.

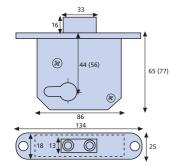
Deadlock Rebate Sets

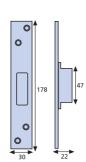
Euro Profile Cylinders

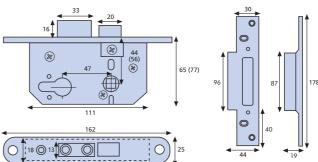
See Cylinders section for more details

Brass Effect 12.7mm (1/2") Rebate	434-31
Satin 12.7mm (1/2") Rebate	434-51
Brass Effect 25.4mm (1") Rebate	435-31
Satin 25.4mm (1") Rebate	435-51
Sashlock Rebate Sets	
Brass Effect 12.7mm (1/2") Rebate	436-31
Satin 12.7mm (1/2") Rebate	436-51
Satin 12.7mm (1/2") Rebate Brass Effect 25.4mm (1") Rebate	436-51 437-31
` '	









EURO PRO-FIT (NON BS) SASHLOCK

EURO PRO-FIT (NON BS) DEADLOCK

(